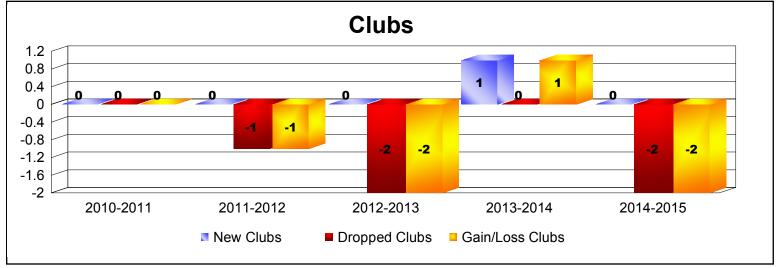
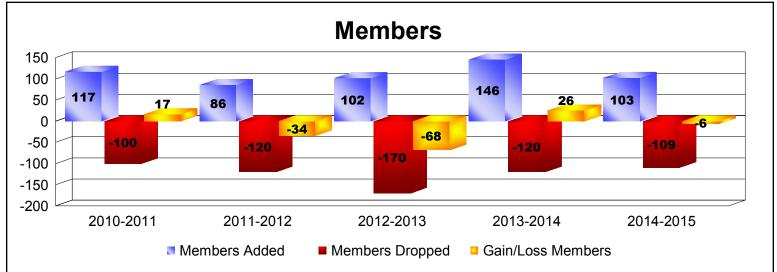
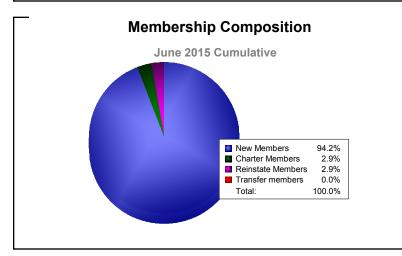
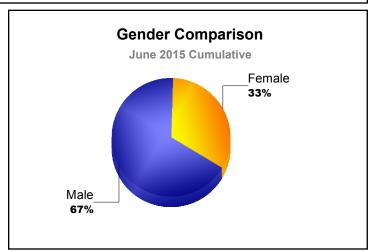
District 45 As of June 2015 Cumulative

Year	New Clubs	Dropped Clubs	Gain/ Loss Clubs	New Members	Charter Members	Reinstate Members	Transfer Members	Total Member Added	Total Members Dropped	Gain/ Loss Members
2010-2011	0	0	0	111	0	5	1	117	-100	17
2011-2012	0	-1	-1	70	0	12	4	86	-120	-34
2012-2013	0	-2	-2	90	1	4	7	102	-170	-68
2013-2014	1	0	1	107	25	7	7	146	-120	26
2014-2015	0	-2	-2	97	3	3	0	103	-109	-6
Average	0	-1	-1	95	6	6	4	111	-124	-13









MBR0065 Page 1 of 1 7/23/2015 9:08:04AM